

FACEBOOK INC FUTURE (FBUF) - EUX/202411

2024/07/16 18:50:17

Price
499.1898 USD

Difference  -1.98% (-10.09)

General attributes

Symbol	FBUF24
Exchange	Eurex
Currency	USD
Security type	Future
Underlying	META PLATFORMS INC. CLASS A
Maturity	11-2024
Contract size	100

Market data

Bid (Bid size)	- USD (-)
Ask (Ask size)	- USD (-)
Open	499.1898 USD
High	499.1898 USD
Low	499.1898 USD
Close (prev. day)	509.2827 USD
Underlying	META PLATFORMS INC. CLASS A
Underlying price (date)	489.79 (24/07/16)
Settlement price (date)	499.19 (24/07/16)
Open Interest	0

Performance and Risk

	6m	1y	3y
Perf (%)	+29.19%	-	-
Perf (abs.)	+112.79	-	-
Beta	-	-	-
Volatility	42.67	-	-

Futures and Options

Related Futures	-
Related Options	-












5y

Information about previous performance does not guarantee future performance.
Source: FactSet

Price data

Ø price 5 days Ø volume 5 days (pcs.)	518.4364 USD (0)
Ø price 30 days Ø volume 30 days (pcs.)	517.2668 USD (0)
Ø price 100 days Ø volume 100 days (pcs.)	505.2646 USD (0)
Ø price 250 days Ø volume 250 days (pcs.)	- USD (-)
YTD High date	544.5925 USD (2024/07/10)
YTD Low date	361.0614 USD (2024/01/02)
52 Weeks High date	- USD (-)
52 Weeks Low date	- USD (-)

Recent Research

on underlying	on sector	on market	
Date		Headline	Download
2024/07/15		Aktienempfehlungen Global	
2024/07/12		Global Equity Ratings	
2024/06/21		Global Equity Ratings	
2024/06/21		Aktienempfehlungen Global	
2024/06/14		Global Equity Ratings	