

L'OREAL FUTURE (LORF) - EUX/202411

2024/07/12 18:58:48

Price
418.3603 EURDifference  1.74% (7.15)

General attributes

Symbol	LORFX24
Exchange	Eurex
Currency	EUR
Security type	Future
Underlying	L'OREAL S.A.
Maturity	11-2024
Contract size	100

Market data

Bid (Bid size)	- EUR (-)
Ask (Ask size)	- EUR (-)
Open	418.3603 EUR
High	418.3603 EUR
Low	418.3603 EUR
Close (prev. day)	411.2059 EUR
Underlying	L'OREAL S.A.
Underlying price (date)	412.60 (24/07/12)
Settlement price (date)	418.36 (24/07/12)
Open Interest	605

Performance and Risk

	6m	1y	3y
Perf (%)	-7.78%	-	-
Perf (abs.)	-35.31	-	-
Beta	-	-	-
Volatility	21.05	-	-

Futures and Options

Related Futures	-
Related Options	-

5y












Information about previous performance does not guarantee future performance.
Source: FactSet

Price data

Ø price 5 days Ø volume 5 days (pcs.)	411.1489 EUR (0)
Ø price 30 days Ø volume 30 days (pcs.)	438.4509 EUR (34)
Ø price 100 days Ø volume 100 days (pcs.)	443.9897 EUR (10)
Ø price 250 days Ø volume 250 days (pcs.)	- EUR (-)
YTD High date	465.8500 EUR (2024/05/14)
YTD Low date	405.7676 EUR (2024/07/09)
52 Weeks High date	- EUR (-)
52 Weeks Low date	- EUR (-)

Recent Research

on underlying	on sector	on market	
Date		Headline	Download
2024/07/12		Global Equity Ratings	
2024/07/12		Aktienempfehlungen Global	
2024/06/21		Global Equity Ratings	
2024/06/21		Aktienempfehlungen Global	
2024/06/14		Global Equity Ratings	