

# METRO AG FUTURE (B4BG) - EUX/C12

2024/08/09 18:43:09

Price  
**4.2994** EUR

Difference  0.72% (0.03)

### General attributes

Symbol	B4BGC12
Exchange	Eurex
Currency	EUR
Security type	Future
Underlying	METRO AG
Maturity	07-2025
Contract size	100

### Market data

Bid (Bid size)	- EUR (-)
Ask (Ask size)	- EUR (-)
Open	4.2994 EUR
High	4.2994 EUR
Low	4.2994 EUR
Close (prev. day)	4.2687 EUR
Underlying	METRO AG
Underlying price (date)	4.355 (24/08/09)
Settlement price (date)	4.30 (24/08/09)
Open Interest	0

### Performance and Risk

	6m	1y	3y
Perf (%)	-22.05%	-44.39%	-
Perf (abs.)	-1.22	-3.43	-
Beta	-	-	-
Volatility	40.56	34.80	-

### Futures and Options

Related Futures	-
Related Options	-

5y












Information about previous performance does not guarantee future performance.  
Source: FactSet

### Price data

Ø price 5 days   Ø volume 5 days (pcs.)	4.1935 EUR (0)
Ø price 30 days   Ø volume 30 days (pcs.)	4.1921 EUR (0)
Ø price 100 days   Ø volume 100 days (pcs.)	4.6655 EUR (0)
Ø price 250 days   Ø volume 250 days (pcs.)	5.7665 EUR (0)
YTD High   date	6.1422 EUR (2024/01/29)
YTD Low   date	4.0212 EUR (2024/08/05)
52 Weeks High   date	7.8195 EUR (2023/08/10)
52 Weeks Low   date	4.0212 EUR (2024/08/05)

### Recent Research

on sector		on market	
Date		Headline	Download
2024/07/24		Global Equity Ratings	
2024/07/24		Aktienempfehlungen Global	
2024/07/15		Aktienempfehlungen Global	
2024/07/12		Global Equity Ratings	
2024/06/21		Equity Weekly	