

CHICKEN SOUP FOR THE SOUL ENTERTAINMENT INC. CLASS A

ISIN: **US16842Q1004** WKN: **16842Q100**

Overview

2024/07/02 15:31:12

Price
0.0943 EURDifference  -11.04% (-0.01)

General attributes

ISIN	US16842Q1004
Symbol	CSSE
Exchange	Stuttgart
Currency	EUR
Sector	Media / Entertainment / Recreation
Security type	Stock
Market cap (m)	0 EUR
Benchmark	S&P 500

Market data

Bid (Bid size)	- (0)
Ask (Ask size)	- (0)
Open	0.10 EUR
High	0.10 EUR
Low	0.0943 EUR
Close (prev. day)	0.106 EUR
VWAP	-
Volume (pcs)	500
Trading volume	47.00
Number of trades	4
Last size	500









Futures and Options

Related Futures	-
Related Options	-



Information about previous performance does not guarantee future performance.
Source: FactSet

Recent research

on sector		on market	
Date		Headline	Download
2024/09/11		Global Equity Ratings	
2024/09/11		Aktienempfehlungen Global	
2024/09/09		Aktienempfehlungen Österreich	
2024/09/05		Global Equity Ratings	
2024/09/05		Aktienempfehlungen Global	

Details

2024/07/02 15:31:12

Price
0.0943 EUR

Difference ▼ -11.04% (-0.01)

General attributes

ISIN	US16842Q1004
Symbol	CSSE
Exchange	Stuttgart
Currency	EUR
Sector	Media / Entertainment / Recreation
Security type	Stock
Market cap (m)	0 EUR
Benchmark	S&P 500

Market data

Bid (Bid size)	- (0)
Ask (Ask size)	- (0)
Open	0.10 EUR
High	0.10 EUR
Low	0.0943 EUR
Close (prev. day)	0.106 EUR
VWAP	-
Volume (pcs)	500
Trading volume	47.00
Number of trades	4
Last size	500

Performance and Risk

	6m	1y	3y
Perf (%)	-51.64%	-91.27%	-99.73%
Perf (abs.)	-0.10	-0.99	-34.31
Beta	-	-	-
Volatility	144.32	124.54	102.70

5y



Information about previous performance does not guarantee future performance.
Source: FactSet

Price data

Ø price 5 days Ø volume 5 days (pcs.)	0.1544 EUR (100)
Ø price 30 days Ø volume 30 days (pcs.)	0.2453 EUR (17)
Ø price 100 days Ø volume 100 days (pcs.)	0.2041 EUR (5)
Ø price 250 days Ø volume 250 days (pcs.)	0.3207 EUR (2)
YTD High date	0.3178 EUR (2024/05/02)
YTD Low date	0.0943 EUR (2024/07/02)
52 Weeks High date	1.1000 EUR (2023/07/11)
52 Weeks Low date	0.0943 EUR (2024/07/02)

All listings for CHICKEN SOUP FOR THE SOUL ENTERTAINMENT INC. CLASS A

Exchange	Date	Time	Price	Trading volume (mio.)	Number of trades
Stuttgart	2024/07/02	15:31	0.0943 EUR	0.00	4
Frankfurt	2024/07/02	18:00	0.0836 EUR	0.00	2
FINRA other OTC Issues	2024/09/13	19:51	0.0095 USD	0.00	37
Berlin	2024/07/03	08:39	0.1028 EUR	0.00	1

Company profile

Company Logo



Company Profile

-

Contact Details

CHICKEN SOUP FOR THE SOUL
ENTERTAIN.

--

Telefon: -

Fax: -

E-mail: -